

## **UPFIT GUIDE**





# HELPING MOBILE TECHNICIANS WORK MORE EFFECTIVELY BY PROVIDING ORGANIZED STORAGE SOLUTIONS

## AT RANGER DESIGN, WE BELIEVE MORE IS POSSIBLE.

We believe work vehicles and the technicians that drive them can become more organized, more efficient, more productive and more profitable. At Ranger Design we're committed to bringing you the products and services that make that possible.

More means helping you choose the right work van for your application, as well as giving you engineering support and expert advice to help design the most efficient work space in your new vehicle.

More also means getting that new van outfitted and on the road faster, so you can start using it for the reason you bought it.

We're committed to bringing you more, because we believe more is possible.





















#### **Large Distributor Network Across the Continent**

Buy Ranger Design Quickship service is available through your local distributor. rangerdesign.com/find-distributor

Lead Time Quickship orders placed with Ranger Design before 1PM EST, will ship from our factory in the next business day.



All products shown in this upfit guide are available on Quickship

## **HOW TO USE** THE LAYOUT GUIDE

#### **INSIDE ROOF HEIGHT**

To determine the maximum shelf height that can be used in the van.

#### **PARTITION DEPTH**

This indicates the space taken up by our partition for this vehicle. Please note that this measurement is determined by the partition that encroaches the most. Some partitions may take up less space. Take note that this measurement may not necessarily be on the floor.

#### **DOOR OPENING**

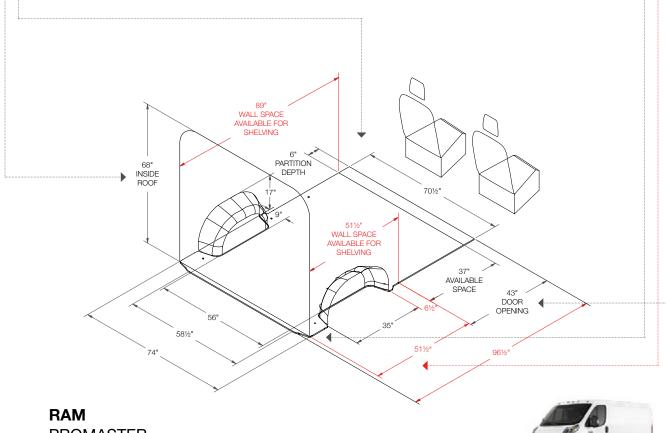
To determine where shelving will land in relation to the door opening. Use this measurement to determine the space available for drawer units.

#### **DIMENSIONS IN RED**

These dimensions indicate unique measurements for each wheelbase. Use red dimensions to determine the exact wheelbase of your van.

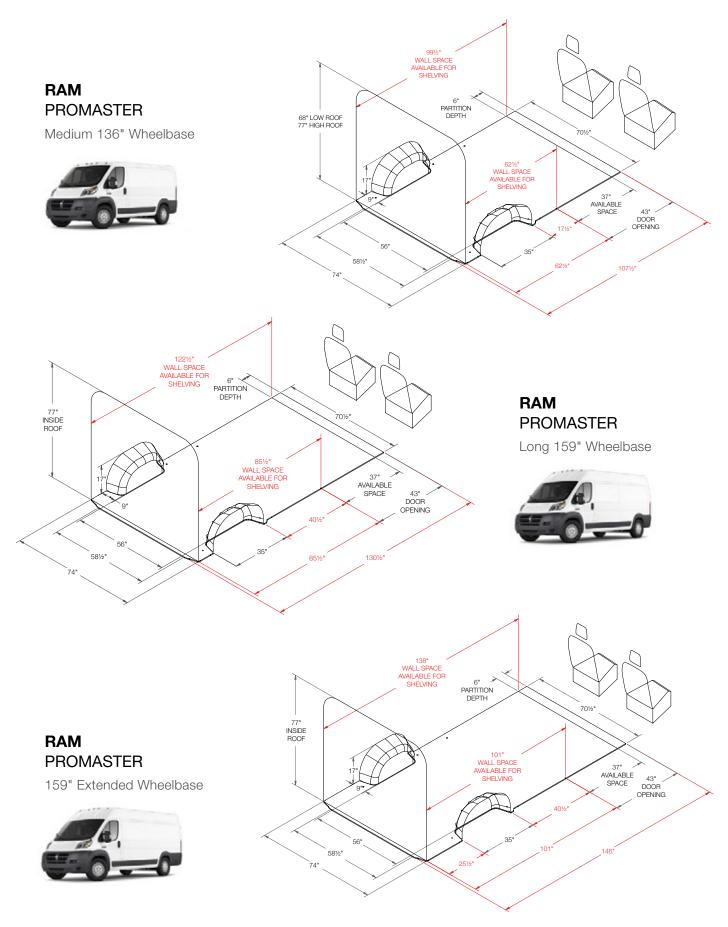
#### FLOOR SPACE

This area is usable floor space but due to curvature of the van there may not be the same available area at the roof. Please measure actual van for specific measurement at roof.



**PROMASTER** 

Short 118" Wheelbase




RPS-10
118" OR 136" WHEELBASE



> Low or High Roof

Qty	Part #	Description
1	6070	6" Hook, 3" opening, painted
1	C20-X	Straight steel partition with perforated window, no access
1	N5-RS48-4	Steel shelving unit for high roof van, 14" D × 48" W × 62" H
1	N5-RS72-4	Steel shelving unit for high roof van, 14" D × 72" W × 62" H





## RPL-10 159" OR 159" EXTENDED WHEELBASE

Qty	Part #	Description
1	6070	6" Hook, 3" opening, painted
1	C20-X	Straight steel partition with perforated window, no access
1	N5-RS60-4	Steel shelving unit for high roof van, 14" D $\times$ 60" W $\times$ 62" H
1	N5-RS96-4	Steel shelving unit for high roof van, 14" D $\times$ 96" W $\times$ 62" H








#### 6070

6" Hook, 3" opening, painted

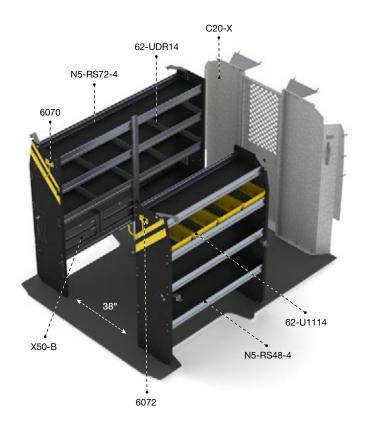


## RPS-16 118" OR 136" WHEELBASE



> Low or High Roof

Qty	Part #	Description
1	6070	6" Hook, 3" opening, painted
1	6072	8" Swivel hook, 4" opening, painted
4	62-U1114	14" Deep plastic bin
2	62-UDR14	Set of 5 dividers for a 14" shelf
1	C20-X	Straight steel partition with perforated window, no access
1	N5-RS48-4	Steel shelving unit for high roof van, 14" D $\times$ 48" W $\times$ 62" H
1	N5-RS72-4	Steel shelving unit for high roof van, 14" D × 72" W × 62" H
2	X50-B	Compact 2-drawer unit



# 62-UDR14 N5-RS96-4 6070 62-U1114 N5-RS60-4

### RPL-16

#### 159" OR 159" EXTENDED WHEELBASE

Qty	Part #	Description
1	6070	6" Hook, 3" opening, painted
1	6072	8" Swivel hook, 4" opening, painted
5	62-U1114	14" Deep plastic bin
2	62-UDR14	Set of 5 dividers for a 14" shelf
1	C20-X	Straight steel partition with perforated window, no access
1	N5-RS60-4	Steel shelving unit for high roof van, 14" D $\times$ 60" W $\times$ 62" H
1	N5-RS96-4	Steel shelving unit for high roof van, 14" D $\times$ 96" W $\times$ 62" H
2	X50-B	Compact 2-drawer unit







#### 6072

8" Swivel hook, 4" opening, painted



#### X50-B

2 Drawer cabinet



#### 62-U1114

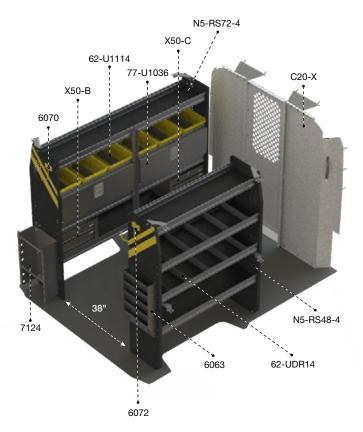
14" Deep plastic bin with a center divider

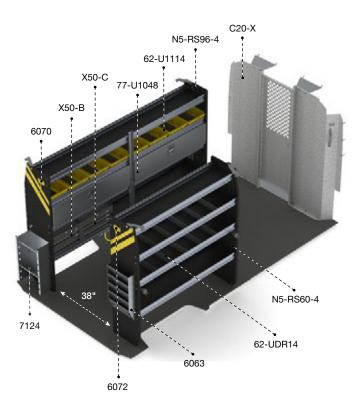
## RPS-11 118" OR 136" WHEELBASE



> Low or High Roof

Qty	Part #	Description
1	6063	Paper holder, extra deep, 5 slots
1	6070	6" Hook, 3" opening, painted
1	6072	8" Swivel hook, 4" opening, painted
6	62-U1114	14" Deep plastic bin
2	62-UDR14	Set of 5 dividers for a 14" shelf
1	7124	Reel holder with two 5/8" diameter rods
2	77-U1036	Adjustable shelving door unit - 33" W - for 36" & 72"shelves
1	C20-X	Straight steel partition with perforated window, no access
1	N5-RS48-4	Steel shelving unit for high roof van, 14" D $\times$ 48" W $\times$ 62" H
1	N5-RS72-4	Steel shelving unit for high roof van, 14" D $\times$ 72" W $\times$ 62" H
1	X50-B	Compact 2-drawer unit
1	X50-C	Compact 3-drawer unit





#### RPL-11

#### 159" OR 159" EXTENDED WHEELBASE

Qty	Part #	Description
1	6063	Paper holder, extra deep, 5 slots
1	6070	6" Hook, 3" opening, painted
1	6072	8" Swivel hook, 4" opening, painted
8	62-U1114	14" Deep plastic bin
2	62-UDR14	Set of 5 dividers for a 14" shelf
1	7124	Reel holder with two 5/8" diameter rods
2	77-U1048	Adjustable shelving door unit - 45" W - for 48" & 96"shelves
1	C20-X	Straight steel partition with perforated window, no access
1	N5-RS60-4	Steel shelving unit for high roof van, 14" D $\times$ 60" W $\times$ 62" H
1	N5-RS96-4	Steel shelving unit for high roof van, 14" D $\times$ 96" W $\times$ 62" H
1	X50-B	Compact 2-drawer unit
1	X50-C	Compact 3-drawer unit







**OUR FULL-LINE OF PARTITIONS** 

62-U1110, 62-U1112, 62-U1114

Plastic bins with a center divider Available in 10", 12" or 14" depths



62-U1212

2 Cross dividers for bin Fits all size bins



77-U1042

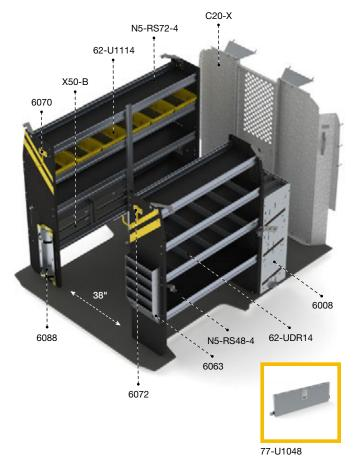
Adjustable shelving door unit 39" wide for a 84" shelf

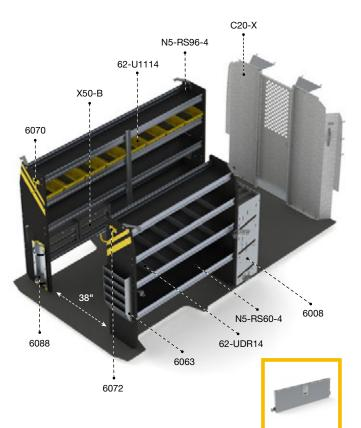
## **RPS-12**118" OR 136" WHEELBASE



> Low or High Roof

Qty	Part #	Description
1	6008	3 Tier refrigerant rack for large bottles
1	6063	Paper holder, extra deep, 5 slots
1	6070	6" Hook, 3" opening, painted
1	6072	8" Swivel hook, 4" opening, painted
1	6088	Large aluminum bottle holder, with two black nylon straps
6	62-U1114	14" Deep plastic bin
2	62-UDR14	Set of 5 dividers for a 14" shelf
1	77-U1048	Adjustable shelving door unit - 45" W - for 48" & 96"shelves
1	C20-X	Straight steel partition with perforated window, no access
1	N5-RS48-4	Steel shelving unit for high roof van, 14" D $\times$ 48" W $\times$ 62" H
1	N5-RS72-4	Steel shelving unit for high roof van, 14" D $\times$ 72" W $\times$ 62" H
2	X50-B	Compact 2-drawer unit





77-U1060

#### **RPL-12**

#### 159" OR 159" EXTENDED WHEELBASE

Qty	Part #	Description
1	6008	3 Tier refrigerant rack for large bottles
1	6063	Paper holder, extra deep, 5 slots
1	6070	6" Hook, 3" opening, painted
1	6072	8" Swivel hook, 4" opening, painted
1	6088	Large aluminum bottle holder, with two black nylon straps
	62-U1114	14" Deep plastic bin
2	62-UDR14	Set of 5 dividers for a 14" shelf
1	77-U1060	Adjustable shelving door unit - 57" W - for 60" shelves
1	C20-X	Straight steel partition with perforated window, no access
1	N5-RS60-4	Steel shelving unit for high roof van, 14" D $\times$ 60" W $\times$ 62" H
1	N5-RS96-4	Steel shelving unit for high roof van, 14" D $\times$ 96" W $\times$ 62" H
2	X50-B	Compact 2-drawer unit







62-UDR10, 62-UDR12, 62-UDR14

Set of 5 dividers for a 10", 12" or 14" shelf



62-UDH14

Set of 5 high dividers for a 14" shelf



6088

Large aluminum bottle holder, with two black nylon straps



6008

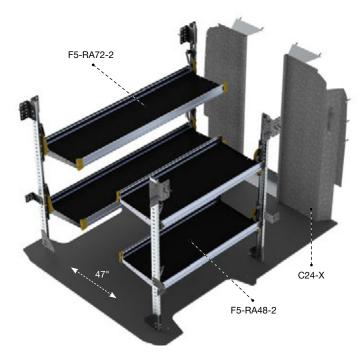
3 Tier refrigerant rack for large bottles

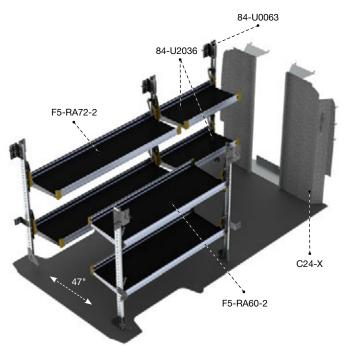
## RPS-19 118" OR 136" WHEELBASE



> Low or High Roof

Qty	Part #	Description
1	C24-X	Straight walk through steel partition
1	F5-RA72-2	Fold-away unit, 2 levels, 25" D x 72" W x 63" H
1	F5-RA48-2	Fold-away unit, 2 levels, 25" D × 48" W × 63" H





#### **RPL-19**

#### 159" OR 159" EXTENDED WHEELBASE

Qty	Part #	Description
1	C24-X	Straight walk through partition
1	F5-RA60-2	Fold-away unit, 2 levels, 25" D × 60" W × 63" H
1	F5-RA72-2	Fold-away unit, 2 levels, 25" D x 72" W x 63" H
1	84-U0063	Post assembly for fold-away shelving, 63"
2	84-U2036	Fold-away shelf tray, 20" D × 36" W







OUR FULL-LINE OF PARTITIONS

## Our fold-away shelves are designed to give you the ultimate in cargo flexibility

- Flexible
- > Easy to use
- > Tough



#### **ALUMINUM**



## **ALUMINUM**

#### Weight saving equipment reduces total cost of ownership



Optimize fuel economy by decreasing overall van mass



Reduce vehicule maintenance and repairs caused by weight overload



Increase payload without sacrificing quality – it's a benefit offered only by aluminum

Did you know that for every 100 lbs reduction, you increase fuel economy by 1%? www.fueleconomy.gov

Ranger Design is the leader for aluminum upfits in North America

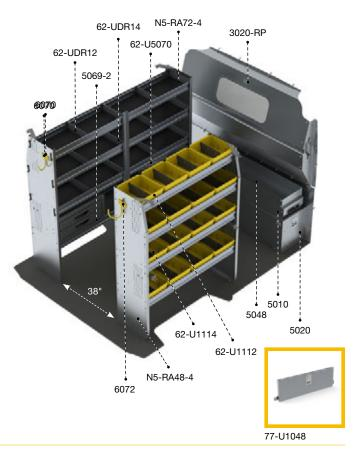


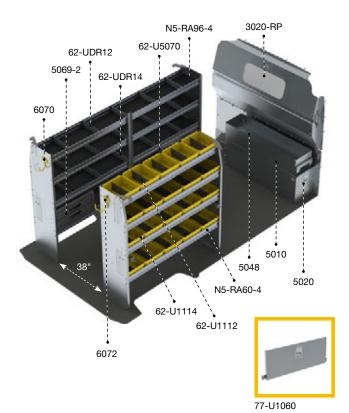
## **RPS-27**118" OR 136" WHEELBASE



> Low or High Roof

Qty	Part #	Description
1	3020-RP	Countoured safety partition with glass window
1	5010	Partslider 48" D
1	5020	Tool drawer 48" D × 14" W × 16" H
1	5048	Top edge
1	5069-2	2 Drawer cabinet
2	62-U5070	Partskeeper carry case with holder
1	6070	6" Hook, 3" opening, painted
1	6072	8" Swivel hook, 4" opening, painted
4	62-U1112	12" Deep plastic bin
12	62-U1114	14" Deep plastic bin
1	62-UDR12	Set of 5 dividers for a 12" shelf
2	62-UDR14	Set of 5 dividers for a 14" shelf
1	77-U1048	Adjustable shelving door unit - 45" W - for 48" & 96"shelves
1	N5-RA48-4	Aluminum shelving unit for high roof van, 14" D $\times$ 48" W $\times$ 62" H
1	N5-RA72-4	Aluminum shelving unit for high roof van, 14" D $\times$ 72" W $\times$ 62" H





#### **RPL-27**


#### 159" OR 159" EXTENDED WHEELBASE

Qty	Part #	Description
1	3020-RP	Countoured safety partition with glass window
1	5010	Partslider 48" D
1	5020	Tool drawer 48" D × 14" W × 16" H
1	5048	Top edge
1	5069-2	2 Drawer cabinet
2	62-U5070	Partskeeper carry case with holder
1	6070	6" Hook, 3" opening, painted
1	6072	8" Swivel hook, 4" opening, painted
5	62-U1112	12" deep plastic bin
15	62-U1114	14" deep plastic bin
1	62-UDR12	Set of 5 dividers for a 12" Shelf
2	62-UDR14	Set of 5 dividers for a 14" Shelf
1	77-U1060	Adjustable shelving door unit - 57" W - for 60" shelves
1	N5-RA60-4	Aluminum Shelving Unit for high roof van, 14" D $\times$ 60" W $\times$ 62" H
1	N5-RA96-4	Aluminum Shelving Unit for high roof van, 14" D $\times$ 96" W $\times$ 62" H




## **IT'S MORE THAN A FLOOR!**


With incorporated mounting tracks for easy install for most Ranger Design products.




6540-PS ProMaster 118" Floor



6540-PM ProMaster 136" Floor



6540-PL ProMaster 159" Floor



6540-PX ProMaster 159" Ext. Floor

## **DRAWERS**

Increase storage and organization with Ranger Design's line of drawer units



5048

FLOORS & DRAWERS

Top Edge for drawers



#### 5020

Tool Drawer 48"D x 14"W x 16"H



#### 5010

Partslider Organizer 48"D x12"W x 6"H



#### 5025

Jumbo tool drawer 48"D x 16"W x 19"H







**TOOL DRAWER TIP: Stack these** drawers for the ultimate efficiency

# STORAGE UNITS

## **STORAGE UNITS**

Ergonomic storage solutions for the cargo space in your vehicle.



**62-U5079**Partskeeper carry case



Partskeeper carry case with holder, universal



**62-U5074**Partskeeper floor mount cabinet with 4 carry cases, universal



Partskeeper cabinet with 8 carry cases & 2 shelves





**N5-LS16-1** Locker with top shelf, 16" D × 16" W × 63" H



Workbench, with hardwood top, one end panel, Universal (drawer cabinet not included)



S3-WA48-1

Workbench, aluminum with hardwood top, 1 shelf tray, Universal

## **ACCESSORIES**

Choose the finishing details to tailor the upfit to your specific needs.



#### CARGO HOLDERS

Increase organization by giving a specific spot to store your equipment. Instead of being loose on the floor, your reels, cans etc. can be secured within easy reach from the door.



**6010**Two level adjustable bottle holder



**6057**Can holder



**6068**Hard hat holder, painted wire



**7124**Reel holder with two 5/8" diameter rods

## STORAGE HOOKS

Keep frequently used items such as hats, vests and extension cords hanging within easy reach while on the road.



6070

6" Hook, 3" opening, painted



#### 6073

Large aluminum movable hook, 6.5" opening

# ACCESSORIES

#### MAX STEP

Climbing in and out of your van several times a day can put a strain on your legs and back. The Max Step steps give tradesmen quick and easy access to their cargo space.



#### 6550-RP

Max Step

## **SEAT COVERS**

Keep your cab looking just like new with tight custom fit seat covers. The water & stain resistant fabric keeps your seats looking clean and increases resale value.



**6254**Seat covers

#### LED LIGHTING

Keeps the cargo space bright, making visibility easy, no matter what time of day or night. Eliminate any chance of injury when searching through your tools in the dark.



6092-42

Universal LED light kit for trucks and vans (12V DC / 1200 Lm / 10W)

#### GRAB HANDLE

It is always useful to have something to hold onto when climbing into your van. Grab handles can also be used to tie down extra cargo during transport.




6093-27

Large grab handle


## WINDOW GRILLS

Protect your van against theft and prevent damage to the van during loading or unloading, with Ranger Design's window grills.



#### 6118

Window grill, passenger side door



#### 6119

Set of 2 rear window grills



#### LADDER RACKS



#### Cargo+ Rack

Aluminum			
	<b>€</b>		Ħ
1506-PHS	118"	Standard	_
1506-PHM	136"	Standard, High	_
1506-PHL	159"	High	_
1506-PHX	159" Ext	High	_



#### Cargo Rack

Aluminum			
	<del>(</del> →		Ħ
1605-PHS	118"	Standard	_
1605-PHM	136"	Standard, High	_
1605-PHL	159"	High	_
1605-PHX	159" Ext	High	_



#### Combination Rack - 2 bar

Aluminum			
	<b>€</b>		Ħ
1625-PHS	118"	Standard	28 ft
1625-PHM	136"	Standard, High	32 ft
1625-PHL	159"	High	32 ft
1625-PHX	159" Ext	High	32 ft



#### Double Clamp Rack

Aluminum				
	<b>€</b>	<b>€</b> ±\$	Ħ	
1630-PHS	118"	Standard	28 ft	
1630-PHM	136"	Standard, High	32 ft	
1630-PHL	159"	High	32 ft	
1630-PHX	159" Ext	High	32 ft	



#### Max Rack 2.0

Aluminum			
	<b>€</b>	<b>€</b>	Ħ
1870-PHS	118"	Standard	28 ft
1870-PHM	136"	Standard, High	32 ft
1870-PHL	159"	High	32 ft
1870-PHX	159" Ext.	High	32 ft



#### Access Stow

Aluminum			
	<b>€</b>	<b>€</b> ±\$	Ħ
1920-PHS	118"	Standard	28 ft
1920-PHM	136"	Standard, High	32 ft
1920-PHL	159"	High	32 ft
1920-PHX	159" Ext.	High	32 ft

#### **VISIT OUR WEBSITE FOR OUR FULL-LINE OF LADDER RACKS**

Models may vary to those shown. Please visit our website for all images.

fleet@rangerdesign.com

## Turn-Key Fleet Services



#### A Leader in Fleet Upfitting in North America

Our Proven Process to Deliver a Better Experience for Fleets:

#### 1. Analysis

- > Cargo Needs Analysis
- > Custom 3D CAD Layouts
- Hands-on Equipment Demo

#### 2. Testing

- > Test Fitting
- > Pilot Build and Review
- Package optimization based on technician feedback

#### 3. Delivery

- Delivery, production, installation planning and scheduling
- > Vehicle Status Tracking

#### 4. Service

- Dedicated Fleet Account Management Team
- Ranger Design
  Distributor Service
  Support Network
- >Live Customer Service

Ship Through or Local Installation Across the continent for all Types of Cargo Vans





#### **CUSTOMER SERVICE**

cs@rangerdesign.com 1-800-565-5321

rangerdesign.com

